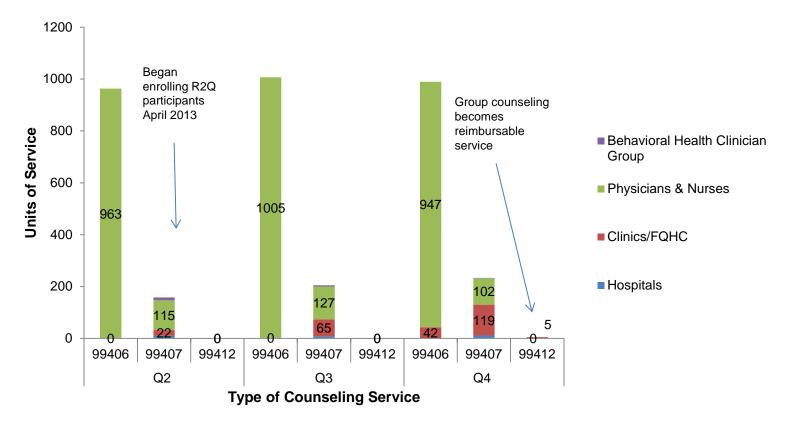
Connecticut Department of Social Services

Making a Difference

Smoking Cessation Counseling and Nicotine Replacement Therapy Utilization by Medicaid Members CY 2013 to 2016

November 4th, 2016

CY 2013 Utilization of Smoking Cessation Counseling Services



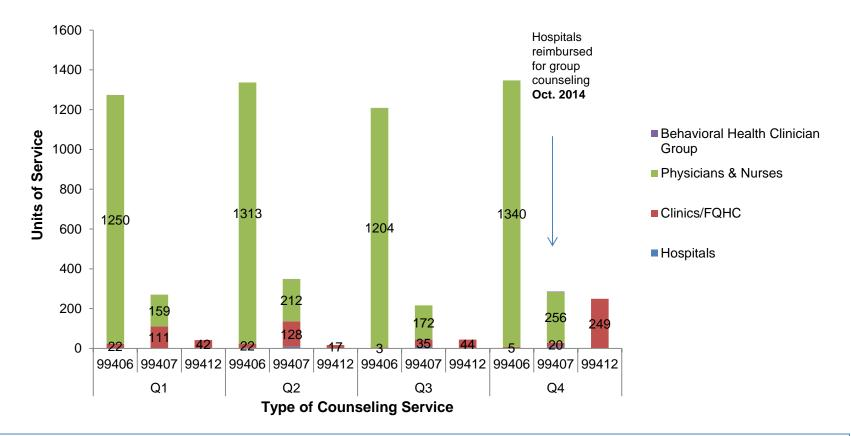
Notes

Procedure code definitions:

99406 - behavior change intervention, individual: smoking and tobacco use counseling visit; intermediate greater than 3 minutes up to 10 minutes

99407 - behavior change intervention, individual: intensive, greater than 10 minutes



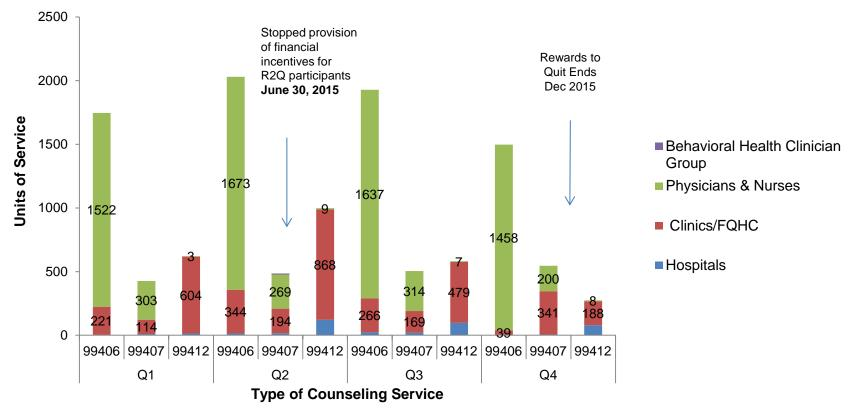


Notes

Procedure code definitions:

99406 - behavior change intervention, individual: smoking and tobacco use counseling visit; intermediate greater than 3 minutes up to 10 minute 99407 - behavior change intervention, individual: intensive, greater than 10 minutes

CY 2015 Utilization of Smoking Cessation Counseling Services



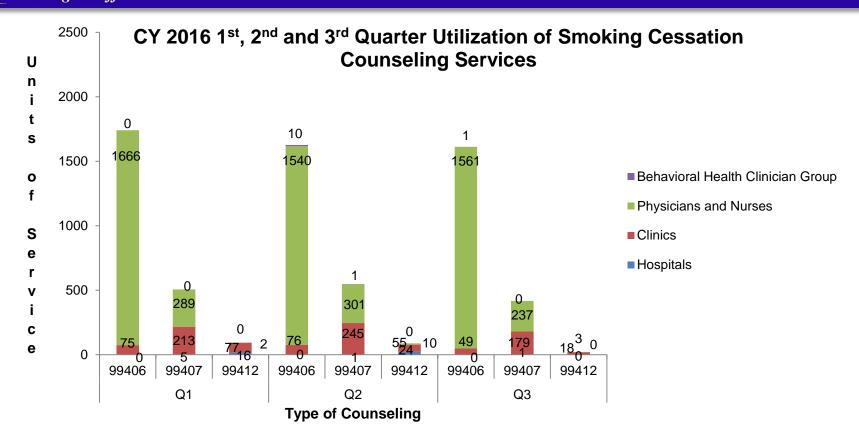
Notes

Procedure code definitions:

99406 - behavior change intervention, individual: smoking and tobacco use counseling visit; intermediate greater than 3 minutes up to 10 minute 99407 - behavior change intervention, individual: intensive, greater than 10 minutes

Connecticut Department of Social Services

Making a Difference



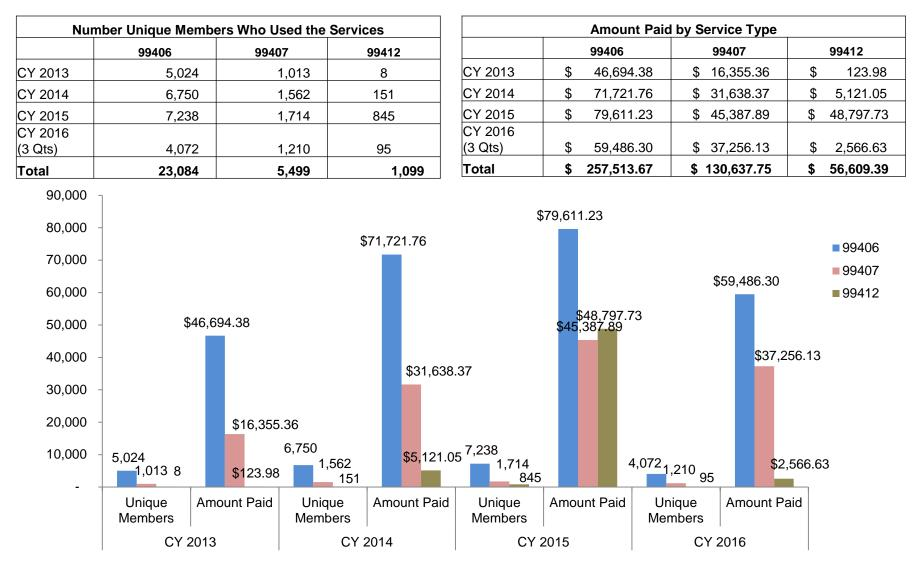
Notes

Procedure code definitions:

99406 - behavior change intervention, individual: smoking and tobacco use counseling visit; intermediate greater than 3 minutes up to 10 minutes

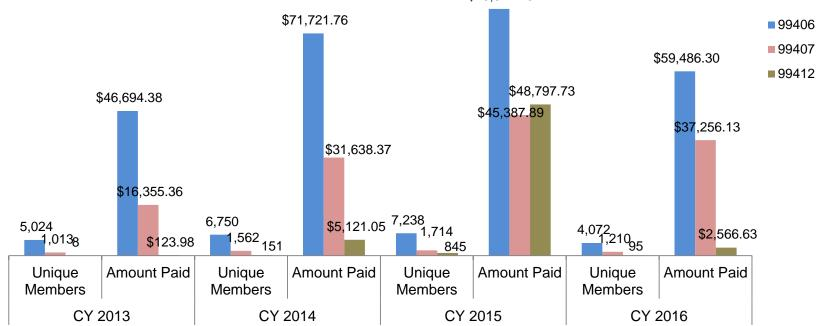
99407 - behavior change intervention, individual: intensive, greater than 10 minutes

Smoking Cessation Counseling Summary: Total Number Of Members Served and Costs by Service



Smoking Cessation Counseling Summary: Total Number Of Members Served and Costs by Service

	Unique Members			Amount Paid		
	99406	99407	99412	99406	99407	99412
CY 2013	5,024	1,013	8	\$ 46,694.38	\$ 16,355.36	\$ 123.98
CY 2014	6,750	1,562	151	\$ 71,721.76	\$ 31,638.37	\$ 5,121.05
CY 2015	7,238	1,714	845	\$ 79,611.23	\$ 45,387.89	\$48,797.73
CY 2016 (3Qts)	4,072	1,210	95	\$ 59,486.30	\$ 37,256.13	\$ 2,566.63



\$79,611.23

Nicotine Replacement Therapy Utilization – CY 2015 to 2016 Number of Users by Type

